



SK 140 SR LC

KOBELCO

11

Bucket capacity:
 0.24 – 0.70 m³

Engine power:
 86 kW/2,200 min⁻¹

Operating weight:
 15,000 – 18,000 kg

KOBELCO



Complies with the EU Stage V exhaust emission regulation

CK TADSRic







SK140SRLC of KOBELCO has realised a completely new value by harmonising PERFORMANCE – greater efficiency and productivity with an increased power and speed and DESIGN – operator-based operability and comfort, refusing to accept any compromises.

In pursuit of unique and matchless machines which are unforgettable once you use them, KOBELCO will continue to rise to meet every challenge.

THE ULTIMATE IN SIMPLE AND ELEGANT DESIGN

Our pursuit of functional beauty and aesthetic sense produced a new interior design.

Jog dial

This jog dial integrates multiple functions to realise simple operations. Even with gloved hands, the operator can set various machine conditions without stress.

LED backlights

The switches and dials have LED backlights – they provide a bright, clear view in the dark and set a luxurious mood.





UNFORGETTABLE COMFORT

Air suspension seat

A GRAMMER seat is installed as standard equipment, which achieves excellent shock absorption and superior ride comfort.

2 Air conditioner blowing from the rear

Air is blown against the operator's waist and the back of their head, offering more comfortable operation.

3 Lever angles allow for comfortable operations

The operator can move the levers horizontally without twisting their wrist, which reduces the fatigue caused by the operations.



New hydraulic control

Our newly upgraded hydraulic control system responds to shorter lever strokes than current models, delivering swifter, more precise movement and improved lever operability.

4 LED door light

The LED interior light automatically turns on when the door is opened or when the ignition is set to OFF. This ensures easy entry and exit at nighttime.

5 Parallel wipers secure a wide field of view







A WIDER VIEW BRINGS A WIDER RANGE OF USE

10-inch colour monitor (the largest in the industry)

The easy-to-operate menu screen facilitates reading of important information. Images from the built-in cameras can be checked on the large screen, which helps secure safety. In addition, each icon has become easy to recognise. A password is required when starting the engine for greater security.



The right camera and rear camera (right side view mode)



The right camera and rear camera (straight view mode)







Right and rear cameras

Images from the right camera and rear camera are displayed together on the large colour monitor. The right camera view can be selected between the straight view mode and right side view mode.

In addition, the bird's-eye view mode and eagle eye view mode can also be selected.





The right camera and rear camera (straight view mode)

Screen display linked with the jog dial operation

The jog dial can be operated as desired without causing stress. Turn the jog dial to the right or left to select an item and press the dial to confirm the selection.

EXPERIENCING A COMPETENT PERFORMANCE

Sura Walt

STUBLE I

Our high-power engine complies with STAGE V emission regulations

Compared to previous models, the engine output is significantly increased, which thereby shortens the digging cycle time remarkably. It attains high performances without reducing the speed even when heavy a load is applied or when travelling on a slope.



Model: ISUZU 4JJ1XDDV A01

1

Engine output

Increased by 10% (Compared to the SK140SRLC-5 model)

>>> Digging cycle time Shortened by 10%

(Compared to the SK140SRLC-5 model)



>>> New hydraulic control

The redesigned hydraulic flow division ensures the right pressure at the right time for faster digging. It contributes to improved cycle time.

KOBEITO

10

GREATER MULTI-FUNCTION CAPABILITIES

Attachment mode

The flow-rate modes of the bucket, breaker, nibbler, and rotating grapple are set before delivery, which allows you to start operating immediately. Mode settings for other attachments, such as the tilt rotator, can easily be added or changed.



.

KOBELCO

TYPES OF ATTACHMENT MODE

	ΤΥΡΕ	MODE	OBJECTIVE OF MODE
		Bucket	Balance in operations such as levelling can be adjusted.
CURRENT MODE	•	Breaker	Arm regeneration function considering front attachment weight is provided beforehand.
		Nibbler (crusher)	Change of arm speed due to nibbler (crusher) opening/ closing is reduced.

	TYPE	MODE	OBJECTIVE OF MODE
	~	Rotating grapple	Swing operation on slope while raising attachment/ equipment becomes possible. Boom 2-speed systems is controlled by proportional valve.
NEWLY	-	Processor	N&B flow rate is set to maximum specifically. Regeneration of arm in operation while using front attachment is changed.
ADDED MODE	6	Thumb bucket	Swing operation while raising attachment/equipment and opening thumb bucket becomes possible.
	A.	Tilt rotator	When combined operation with arm is performed, hydraulic interference is prevented.
		Spare mode for custom setting	This mode should be customized at each field. This is provided for front attachment other than those described above.

Adjustment for hydraulic flow


111015

Divide ratio of hydraulic flow can be adjusted by service factory for custom usage.



12


NON-STOP OPERATION BY INDr





iNDr Filter

A high-density mesh filter blocks dust intruding during air intake. This prevents the cooling device and the air cleaner from clogging with dust and maintains their performances. The ridges of the corrugated filter allow the air to pass through, and the grooves collect the dust, which prevents the filter from clogging.

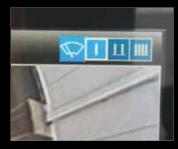


How the filter catches dust

CONVENIENT AND SENSIBLE EQUIPMENT



Engine start password A password is required when starting the engine for greater security. The initial password must be set at our workshop.



Wiper adjustment function In addition to the intermittent wiper mode and continuous wiper mode, the one-time wiper mode was added.



Parallel wipers/Roll sun shade



Console mount The console-integrated seat allows for comfortable operation.




AM/FM Bluetooth[°] (hands-free) radio



USB port/12 V power outlet



Smartphone holder You can use the holder with your smartphone connected to the USB port.



Built-in rear camera/right camera



Openable FOPS guard The openable guard allows for easy maintenance.



Urea tank Urea filter cap is placed on the step for easy access.

KOMEXS KOBELCO MONITORING EXCAVATOR SYSTEM



Direct Access to Operational Status

Location Data

Accurate location data can be obtained even from sites where communications are difficult.





Prinod: 11 Apr, 2015	10 10 May, 2015	Search	
Type of Operation	Working Hrs		Ratio
Total Working Hrs		169 Hrs.	100 %
Digging Hrs		72.2 Hrs	43 %
Traveling Hrs	3	18.3 Hrs	11%
Idle Hrs		15.9 Hrs	9.54
Opt Att Hrs		62.5 Hs	37 %
Crane Mode Hrs	10	0 Hrs.	0.%

Latest location

15

Work data

Operating Hours

- A comparison of operating times of machines at multiple locations shows which locations are busier and more profitable.
- Operating hours on site can be accurately recorded, for running time calculations needed for rental machines, etc.

Period . 11 Apr, 2		1	_		10 May		·
Display time 9	Auto	• 41	•	12.6	• 24	b.	5.00
Date / Time	5	6	,	8	9	10	14
							select
11 Apr (Sat)							
12 Apr (Sun)							
13 Apr (Mon)			111				ПIП
14 Apr (Tue)							

Daily report

Maintenance Data and Warning Alerts

Machine Maintenance Data

- Provides maintenance status of separate machines operating at multiple sites.
- Maintenance data is also relayed to KOBELCO service personnel, for more efficient planning of periodic servicing.

Fuel Consumption Data

Data on fuel consumption and idling times can be used to indicate improvements in fuel consumption.

Working Hrs

2:06

0:00

169:19

171:25

Graph of Work Content

The graph shows how working hours are divided among different operating categories, including digging, idling, travelling and optional operations.



Work status

Fuel consumption

Serial No.

YH07-09721

¥H07-09789

0.38/0.35

0.38/0.35 YQ13-10454

0.8/0.7 Y013-10481

0.8/0.7

YT08-30374

Model

SK135SRLC

3/SK1405RL

SK135SRLC-

3/SK140SRL

SK210LC-9

SK210LC-9

SK75SR

Maintenance

Hour

734 Hr

73 Hr

960 Hr

549.Hr

Engine Oil

420

58

498

Work mode

H mode

S mode

E mode TOTAL

434

Total Fuel

Consumption

24.5 L

1489.7 L

1514.2 L

0.0 L

Warning Alerts

This system warns an alert if an anomaly is sensed, preventing damage that could result in machine downtime.

Alarm Information Can Be Received through E-mail

Alarm information or maintenance notice can be received through E-mail, using a computer or cell phone.



Daily/Monthly Reports

Operational data downloaded onto a computer helps in formulating daily and monthly reports.

received on mobile device

Security System

Engine Start Alarm

The system can be set an alarm if the machine is operated outside designated time.

—	
Setting Condition	
Setting Condition Change	
Start time 20 • : 00 •	
Release time 07 • 00 •	
No Working Whole Day	
Mon Tue Wed Thu Fri Sat Sun	
Clear	

Area Alarm

It can be set an alarm if the machine is moved out of its designated area to another location

Sett	ing Condition			
	Around the current	(latest) location	1] Km	
10	Input Latitude and	Longitude		
	Latitude1			
	Longitude1			
	Latitude2			
	Longitude2			
	Мар	Clear		
30	Release			

Engine start alarm outside prescribed work time

Alarm for outside of reset area

Specifications

Engine

Model	ISUZU MOTORS LIMITED 4JJ1XDDV A01
Туре	Four-cycle, liquid-cooled, direct injection diesel, turbo charged complies with EU Stage V exhaust emission regulation
No. of cylinders	4
Bore and stroke	95.4 mm x 104.9 mm
Displacement	2.999 L
Rated power output	78.6 kW/2,200 min ⁻¹ (ISO 9249: with fan)
nateu power output	86 kW/2,200 min ⁻¹ (ISO 14396: without fan)
Max. torgue	354 N·m/1,800 min ⁻¹ (ISO 9249: with fan)
Max. torque	375 N·m/1,800 min ⁻¹ (ISO 14396: without fan)

🔁 Hydraulic system

Pump			
Туре	Two variable displacement piston pumps + one gear pump		
Max. discharge flow	2 x 142 L/min 1 x 66 L/min		
Relief valve setting			
Boom, arm and bucket	34.3 MPa		
Travel circuit	34.3 MPa		
Swing circuit	28.0 MPa		
Control circuit	5.0 MPa		
Pilot control pump	Gear type		
Main control valves	12-spool		
Oil cooler	Air cooled type		

Travel system

Turnel and the	Variable displacement piston,
Travel motors	two-speed motors
Travel brakes	Hydraulic brake
Parking brakes	Wet multiple plate
Travel shoes	46 each side
Travel speed	3.4/5.6 km/h
Drawbar pulling force	140 kN (SAE)
Gradeability	70% {35°}

🖪 Cab & control

Cab		
All-weather, sound-suppressed steel cab mounted on the silicon-sealed viscous mounts and equipped with a heavy, insulated floor mat		
Control		
Two hand levers and two foot pedals for travel		
Two hand levers for excavating and swing		
Electric rotary-type engine throttle		
Noise levels		
External	99 dB(A)	
Operator	74 dB(A)	

🕟 Boom, arm & bucket

Boom cylinders	100 mm x 1,092 mm
Arm cylinder	115 mm x 1,116 mm
Bucket cylinder	100 mm x 903 mm

Swing system

Swing motor	One fixed displacement piston motor
Brake	Hydraulic; locking automatically when the swing control lever is in the neutral position
Parking brake	Wet multiple plate
Swing speed	11.0 min ⁻¹
Tail swing radius	1,490 mm
Swing torque	40.4 kN·m

Refilling capacities & lubrications

Fuel tank	186 L
Cooling system	17 L
Engine oil	17 L
Travel reduction gear	2 x 2.1 L
Swing reduction gear	1.65 L
Undraulic ail tank	89.9 L tank oil level
Hydraulic oil tank	182 L hydraulic system
DEF/Urea tank	20.7 L

Attachments

Backhoe bucket and combination.

Use		Backhoe bucket							
USe			Normal digging						
Du du trans d'tra	ISO heaped	m³	0.24	0.31	0.38	0.45	0.50	0.57	0.70
Bucket capacity	Struck	m³	0.20	0.23	0.28	0.35	0.38	0.43	0.52
Our and the manufaltely	With side cutter	mm	590	700	800	915	1,000	1,100	1,275
Opening width	Without side cutter	mm	500	640	740	855	940	1,040	1,180
No. of teeth			3	3	4	4	5	5	5
Bucket weight kg		kg	280	300	340	360	390	410	440
Combination	2.38 m arm		0	0	0	0	0	\triangle	\triangle
	2.84 m arm		0	0	O	\triangle	×	×	×

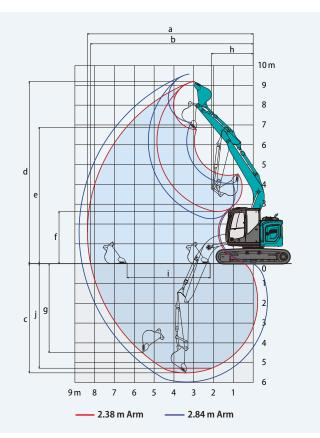
 \odot Standard \bigcirc Recommended \bigtriangleup Loading only imes Not recommended



Working ranges

		Unit: m
Boom	4.6	8 m
Arm	2.38 m	2.84 m
a- Max. digging reach	8.37	8.81
b- Max. digging reach at ground level	8.21	8.66
c- Max. digging depth	5.51	5.97
d- Max. digging height	9.19	9.56
e- Max. dumping clearance	6.76	7.12
f- Min. dumping clearance	2.63	2.26
g- Max. vertical wall digging depth	4.49	4.94
h-Min. swing radius	2.13	2.52
i- Horizontal digging stroke at ground level	4.19	4.68
j- Digging depth for 2.4 m (8') flat bottom	5.28	5.77
Bucket capacity ISO heaped m ³	0.50	0.38

Digging force (ISO 6015)		Unit: kN	
Arm length	2.38 m	2.84 m	
Bucket digging force	105.4		
Arm crowding force	64.0	58.0	

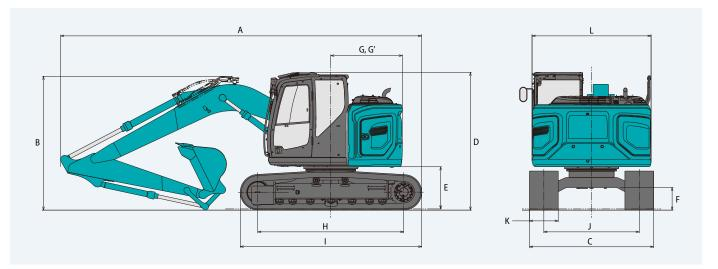


Dimensions

Arn	n length	2.38 m	2.84 m	
А	Overall length	7,530	7,550	
В	Overall height (to top of boom)	2,790 3,140		
С	Overall width (600 mm shoe)	2,590		
D	Overall height (to top of cab)	2,870		
Е	Ground clearance of rear end*	880		
F	Ground clearance* {with dozer}	425 {410}		

G	Tail swing radius {additional counterweight}	1,490 {1,610**/1,670***}
G′	Distance from centre of swing to rear end {additional counterweight}	1,490 {1,610**/1,670***}
Н	Tumbler distance	3,040
L	Overall length of crawler	3,780
J	Track gauge	1,990
Κ	Shoe width	600
L	Overall width of upperstructure	2,480

*Without including height of shoe lug **580 kg counterweight ***1,000 kg counterweight



Unit: mm

Operating weight & ground pressure

Standard boom

Boom: 4.68 m Arm: 2.38 m Bucket: 0.5 m³ ISO heaped bucket Dozer: without

	HD shoes						eogrip Des	Rubber pad shoes
Shoes (mm)	500	6	600 700 800				00	500
Counterweight				stan	dard			
Ground pressure (kPa)	45.1	38	3.2	33.2	29.5	4	4.4	45.2
Operating weight (kg)	15,200	15,200 15,400 15,600 15,900		15,	000	15,300		
	HD shoes							
Shoes (mm)	500	600	700	800	500	600	700	800
Counterweight		+ 580 kg					00 kg	
Ground pressure (kPa)	46.8	39.6	34.5	30.6	48.1	40.7	35.4	31.3
Operating weight (kg)	15,700	16,000	16,200	16,400	16,200	16,400	16,600	16,900

Boom: 4.68 m Arm: 2.38 m Bucket: 0.5 m³ ISO heaped bucket Dozer: with

		HD shoes				S Geogrip shoes	Rubber pad shoes		
Shoes (mm)	500	600		700	00		500		
Dozer (mm)	2,490	2,590		2,690		2,490	2,490		
Counterweight				standard					
Ground pressure (kPa)	47.5	40.2	40.2 35.0			46.8	47.5		
Operating weight (kg)	16,000	16,200	00 16,500		16,200 16,500 15,800		500 15,800		16,100
				HD shoes					
Shoes (mm)	500	600	700	500		600	700		
Dozer (mm)	2,490	2,590	2,690	2,490)	2,590	2,690		
Counterweight		+ 580 kg				+ 1,000 kg			
Ground pressure (kPa)	49.2	41.6	36.2	50.4		42.7	37.1		
Operating weight (kg)	16,500	16,800	17,000	17,00	0	17,200	17,500		

Boom: 4.68 m Arm: 2.84 m Bucket: 0.38 m³ ISO heaped bucket Dozer: without

	HD shoes						eogrip bes	Rubber pad shoes	
Shoes (mm)	500	60	00	700	800	5	00	500	
Counterweight		standard							
Ground pressure (kPa)	45.1	38	.2	33.2	29.5	4	4.4	45.1	
Operating weight (kg)	15,100	15,4	400	15,600	15,900	15,	000	15,300	
	HD shoes								
Shoes (mm)	500	600	700	800	500	600	700	800	
Counterweight		+ 58	+ 580 kg			+ 1,0	00 kg		
Ground pressure (kPa)	46.8	39.6	34.5	30.6	48.0	40.6	35.3	31.3	
Operating weight (kg)	15,700	16,000	16,200	16,400	16,200	16,400	16,600	16,900	

Boom: 4.68 m Arm: 2.84 m Bucket: 0.38 m³ ISO heaped bucket Dozer: with

	HD shoes				В	S Geogrip shoes	Rubber pad shoes		
Shoes (mm)	500	600	7	00		500	500		
Dozer (mm)	2,490	2,590	2,	690		2,490	2,490		
Counterweight			star	ndard					
Ground pressure (kPa)	47.4	40.2	40.2 35.0		46.7		47.5		
Operating weight (kg)	15,900	16,200	200 16,500		,500 15,800		16,500 15,800		16,100
	HD shoes								
Shoes (mm)	500	600	700	500		600	700		
Dozer (mm)	2,490	2,590	2,690	2,490		2,590	2,690		
Counterweight		+ 580 kg				+ 1,000 kg			
Ground pressure (kPa)	49.2	41.6	36.2	50.4		42.7	37.1		
Operating weight (kg)	16,500	16,800	17,000	17,000		17,200	17,500		

Two-piece boom specifications

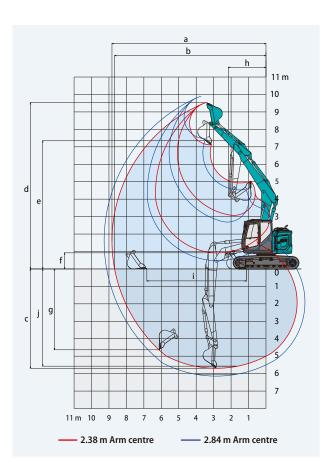


Working ranges

		011111
Boom	Two-pie	ce boom
Range	2.38 m	2.84 m
a- Max. digging reach	8.83	9.27
b-Max. digging reach at ground level	8.68	9.12
c- Max. digging depth	5.69	6.15
d-Max. digging height	9.53	9.88
e-Max. dumping clearance	7.11	7.46
f- Min. dumping clearance	0.93	0.47
g-Max. vertical wall digging depth	4.63	5.10
h-Min. swing radius	2.18	2.55
i- Horizontal digging stroke at ground level	5.70	6.59
j- Digging depth for 2.4 m (8') flat bottom	5.57	6.04
Bucket capacity ISO heaped m ³	0.50	0.38

Digging force (ISO 6015)

	Unit: kN			
Arm length	2.38 m	2.84 m		
Bucket digging force	105.4			
Arm crowding force	64.0	58.0		

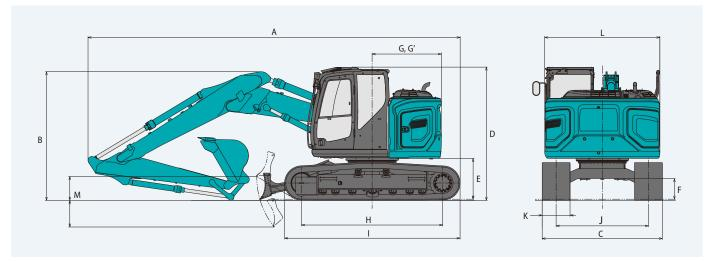


Dimensions

Arm	1 length	2.38 m	2.84 m			
А	Overall length	8,020	8,080			
В	Overall height (to top of boom)	2,770	3,090			
С	Overall width (600 mm shoe)	2,590				
D	Overall height (to top of cab)	2,870				
E	Ground clearance of rear end*	88	30			
F	Ground clearance*	4	10			

		Unit: mm
G	Tail swing radius {additional counterweight}	1,490 {1,610**/1,670***}
G′	Distance from centre of swing to rear end {additional counterweight}	1,490 {1,610**/1,670***}
Н	Tumbler distance	3,040
I	Overall length of crawler	3,780
J	Track gauge	1,990
К	Shoe width	600
L	Overall width of upperstructure	2,480
М	Dozer blade (up/down)	515/575

*Without including height of shoe lug **580 kg counterweight ***1,000 kg counterweight



Unit: m

Offset boom specifications

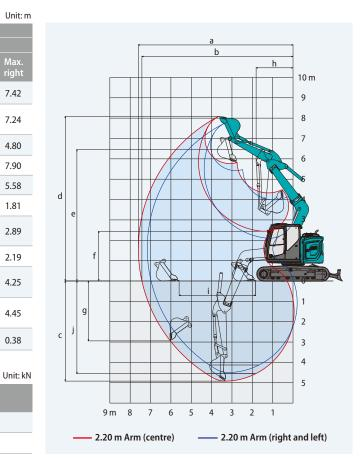


Offset Boom

SK140SRLC-7

Working ranges

						Unit: m			
Boom	Offset boom								
Arm		2.20 m			2.50 m				
Range	Max. left	Centre	Max. right	Max. left	Centre	Max. right			
a- Max. digging reach	7.18	7.60	7.16	7.44	7.86	7.42			
b- Max. digging reach at ground level	6.99	7.42	6.98	7.26	7.69	7.24			
c- Max. digging depth	4.52	4.92	4.50	4.81	5.22	4.80			
d- Max. digging height	7.75	8.09	7.74	7.91	8.25	7.90			
e- Max. dumping clearance	5.43	5.77	5.42	5.59	5.93	5.58			
f- Min. dumping clearance	2.11	2.44	2.10	1.82	2.15	1.81			
g- Max. vertical wall digging depth	2.62	2.94	2.61	2.90	3.23	2.89			
h-Min. swing radius	1.88	1.83	2.13	1.93	1.87	2.19			
i- Horizontal digging stroke at ground level	3.78	3.76	3.78	4.25	4.22	4.25			
j- Digging depth for 2.4 m (8') flat bottom	4.15	4.55	4.13	4.47	4.87	4.45			
Bucket capacity ISO heaped m ³	0.45	0.45	0.45	0.38	0.38	0.38			



Digging force (ISO 6015)

Arm length	2.20 m	2.50 m
Bucket digging force	9	2.9
Arm crowding force	61.9	57.3

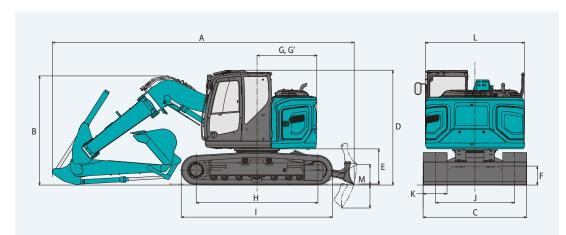
Unit: mm

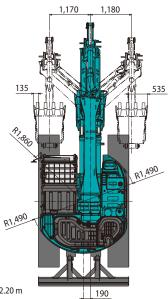
Dimensions

Arn	n length	2.20 m	2.50 m			
А	Overall length	7,550	7,570			
В	Overall height (to top of boom)	2,730	2,750			
С	Overall width (600 mm shoe)	2,590				
D	Overall height (to top of cab)	2,870				
Е	Ground clearance of rear end*	880				
F	Ground clearance*	410				
G	Tail swing radius {additional counterweight}	1,490 {1,610	**/1,670***}			

		Unit: mm
G′	Distance from centre of swing to rear end {additional counterweight}	1,490 {1,610**/1,670***}
Н	Tumbler distance	3,040
I	Overall length of crawler	3,780
J	Track gauge	1,990
К	Shoe width	600
L	Overall width of upperstructure	2,480
М	Dozer blade (up/down)	515/575

*Without including height of shoe lug **580 kg counterweight ***1,000 kg counterweight





21

Operating weight & ground pressure



Two-piece boom

Boom: Two-piece Arm: 2.38 m Bucket: 0.5 m³ ISO heaped bucket Dozer: without

				BS Geogrip shoes		Rubber pad shoes						
Shoes (mm)	50	00	60	00	70	00	80	0	50	00	500	
Counterweight		standard										
Ground pressure (kPa)	47	7.1	39	.9	34	.7	30	.8	46	5.4	42	7.2
Operating weight (kg)	15,	900	16,1	00	16,3	6,300 16,600			15,700		16,000	
		HD s	hoes		BS Geogrip shoes	Rubber pad shoes		HD shoes				Rubber pad shoes
Shoes (mm)	500	600	700	800	500	500	500	600	700	800	500	500
Counterweight			+ 58	80 kg					+ 1,0	00 kg		
Ground pressure (kPa)	48.9	41.4	35.9	31.9	48.2	48.9	50.1	42.4	36.8	32.6	49.4	50.2
Operating weight (kg)	16,400	16,700	16,900	17,100	16,300	16,600	16,900	17,100	17,300	17,600	16,700	17,000

Boom: Two-piece Arm: 2.38 m Bucket: 0.5 m³ ISO heaped bucket Dozer: with

			HD sh	oes	BS Ge shc		Rubber pad shoes			
Shoes (mm)	5	00	60	600 700		00	500		500	
Dozer (mm)	2,4	490	2,5	90	2,690		2,4	90	2,4	190
Counterweight										
Ground pressure (kPa)	49	9.5	41	.9	36	i.5	48	.8	49	9.6
Operating weight (kg)	16,700 16,9			00 17,200			16,5	500	16,800	
	HD shoes			BS Geogrip shoes	Rubber pad shoes		HD shoes		BS Geogrip shoes	Rubber pad shoes
Shoes (mm)	500	600	700	500	500	500	600	700	500	500
Dozer (mm)	2,490	2,590	2,690	2,490	2,490	2,490	2,590	2,690	2,490	2,490
Counterweight			⊥ 580 ka	+ 580 kg				+ 1,000 kg		
			+ 500 kg					,		
Ground pressure (kPa)	51.3	43.4	37.7	50.6	51.3	52.5	44.4	38.6	51.8	52.5

Boom: Two-piece Arm: 2.84 m Bucket: 0.38 m³ ISO heaped bucket Dozer: without

				BS Ge sho		Rubber pad shoes						
Shoes (mm)	50	00	60	00	70	00	80	00	500			00
Counterweight						stan	dard					
Ground pressure (kPa)	47	7.1	39	.9	34	.7	30	.8	46	5.4	4	7.2
Operating weight (kg)	15,800 16,100			16,3	16,300 16,600			15,700		16,000		
		HD s	hoes		BS Geogrip shoes	Rubber pad shoes		HD shoes				Rubber pad shoes
Shoes (mm)	500	600	700	800	500	500	500	600	700	800	500	500
Counterweight			+ 58	80 kg					+ 1,0	00 kg		
Ground pressure (kPa)	48.9	41.4	35.9	31.9	48.2	48.9	50.1	42.4	36.8	32.6	49.4	50.2
Operating weight (kg)	16,400	16,700	16,900	17,100	16,300	16,600	16,800	17,100	17,300	17,600	16,700	17,000

Boom: Two-piece Arm: 2.84 m Bucket: 0.38 m³ ISO heaped bucket Dozer: with

			HD sh	oes		BS Ge shc		Rubber pad shoes			
Shoes (mm)	5	00	60	0	70	00	500		500		
Dozer (mm)	2,490 2,5			90	2,6	90	2,4	90	2,490		
Counterweight					stan	dard					
Ground pressure (kPa)	49	9.5	41	.9	36	.4	48	.8	49.6		
Operating weight (kg)	16,600 16,9			900 17,200			16,	500	16,800		
	HD shoes			BS Geogrip shoes	Rubber pad shoes		HD shoes		BS Geogrip shoes	Rubber pad shoes	
Shoes (mm)	500	600	700	500	500	500	600	700	500	500	
Dozer (mm)	2,490	2,590	2,690	2,490	2,490	2,490	2,590	2,690	2,490	2,490	
Counterweight			+ 580 kg					+ 1,000 kg	· · · · ·		
Ground pressure (kPa)	51.3 43.4 37.7			50.5	51.3	52.5	44.4	38.6	51.8	52.5	
Operating weight (kg)	17,200	17,500	17,700	17,100	17,400	17,700	17,900	18,200	17,500	17,800	

Operating weight & ground pressure

Offset boom

Boom: Offset Arm: 2.20 m Bucket: 0.45 m³ ISO heaped bucket Dozer: with

			HD sh	oes		BS Ge sho		Rubber pad shoes			
Shoes (mm)	50	00	60	0	70	700		500		00	
Dozer (mm)	2,490			2,590 2,690			2,4	90	2,4	190	
Counterweight					stand	dard					
Ground pressure (kPa)	49	9.0	41	.4	36	.0	48	3.3	49.0		
Operating weight (kg)	16,	500	16,700		17,0	17,000 16,3		300	16,600		
	HD shoes			BS Geogrip shoes	Rubber pad shoes		HD shoes			Rubber pad shoes	
Shoes (mm)	500	600	700	500	500	500	600	700	500	500	
Dozer (mm)	2,490	2,590	2,690	2,490	2,490	2,490	2,590	2,690	2,490	2,490	
Counterweight			+ 580 kg					+ 1,000 kg			
Ground pressure (kPa)	50.7	42.9	37.3	50.0	50.7	51.9	43.9	38.2	51.2	52.0	
Operating weight (kg)	50.7 42.9 37.3 17.000 17.300 17.600			16,900	17.200	17,500	17,700	18,000	17,300	17,600	

Boom: Offset Arm: 2.50 m Bucket: 0.38 m³ ISO heaped bucket Dozer: with

			HD sh	ioes		BS Ge shc		Rubber pad shoes		
Shoes (mm)	5	00	60	0	70	0	500		500	
Dozer (mm)	2,490 2,5			590	2,6	90	2,4	90	2,4	190
Counterweight					stan	dard				
Ground pressure (kPa)	49.1 41.			.5	36	.1	48	.4	49.1	
Operating weight (kg)	16,500 16,8			6,800 17,000			16,3	300	16,600	
	HD shoes			BS Geogrip shoes	Rubber pad shoes		HD shoes			Rubber pad shoes
Shoes (mm)	500	600	700	500	500	500	600	700	500	500
Dozer (mm)	2,490	2,590	2,690	2,490	2,490	2,490	2,590	2,690	2,490	2,490
Counterweight			+ 580 kg					+ 1,000 kg		
Ground pressure (kPa)	50.8 43.0 37.4			50.1	50.9	52.0	44.0	38.3	51.3	52.1
Operating weight (kg)	17,100	17,300	17,600	16,900	17,200	17,500	17,800	18,000	17,300	17,600

Lift capacities



SK1405RLC-7 Offset Boom

A - Reach from swing centreline to arm top

B - Arm top height above/below ground

C - Lift point

Relief valve setting: 34.3 MPa

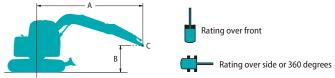
SK140SRI	.c	Arm: 2.38	m Bucket: wit	thout Counte	erweight: 3,150	kg Shoe: 60	0 mm Dozer:	blade up				
\sim	А	1.5	5 m	3.0) m	4.5	i m	6.0) m	At max	. reach	
В		L	,	L	,		#	L	#	L	,	Radius
7.5 m	kg									*2,270	*2,270	3.82 m
6.0 m	kg					*3,390	*3,390			*1,800	*1,800	5.56 m
4.5 m	kg			*4,300	*4,300	*3,670	*3,670	*3,380	2,410	*1,670	*1,670	6.50 m
3.0 m	kg			*6,560	*6,560	*4,430	3,590	3,620	2,320	*1,670	*1,670	7.00 m
1.5 m	kg			*5,220	*5,220	*5,250	3,310	3,490	2,210	*1,760	1,700	7.13 m
G.L.	kg			*6,040	5,660	5,220	3,140	3,400	2,120	*1,980	1,730	6.94 m
-1.5 m	kg	*5,330	*5,330	*8,040	5,670	5,160	3,090	3,370	2,100	*2,440	1,940	6.38 m
-3.0 m	kg	*9,110	*9,110	*6,420	5,810	*4,440	3,160			*3,370	2,520	5.35 m

SK140SRL	.c	Arm: 2.38 ı	m Bucket: wi	thout Counte	erweight: 3,150) kg + 580 kg	Shoe: 600 mm	Dozer: blade	e up			
\sim	А	1.5	5 m	3.0	m	4.	5 m	6.0	m	At max	. reach	
В			,		,		#	L	₫-	L	,	Radius
7.5 m	kg									*2,270	*2,270	3.82 m
6.0 m	kg					*3,390	*3,390			*1,800	*1,800	5.56 m
4.5 m	kg			*4,300	*4,300	*3,670	*3,670	*3,380	2,630	*1,670	*1,670	6.50 m
3.0 m	kg			*6,560	*6,560	*4,430	3,910	*3,630	2,550	*1,670	*1,670	7.00 m
1.5 m	kg			*5,220	*5,220	*5,250	3,640	3,790	2,430	*1,760	*1,760	7.13 m
G.L.	kg			*6,040	*6,040	*5,650	3,460	3,690	2,340	*1,980	1,920	6.94 m
-1.5 m	kg	*5,330	*5,330	*8,040	6,250	*5,450	3,410	3,670	2,320	*2,440	2,150	6.38 m
-3.0 m	kg	*9,110	*9,110	*6,420	6,390	*4,440	3,480			*3,370	2,780	5.35 m

SK140SRL	.C	Arm: 2.38 ı	m Bucket: wit	hout Counte	erweight: 3,150) kg + 1,000 kg	Shoe: 600 m	m Dozer: bla	de up			
\sim	А	1.5	i m	3.0	m	4.5	i m	6.0) m	At max	. reach	
В		L	#		#		#		,		,	Radius
7.5 m	kg									*2,270	*2,270	3.82 m
6.0 m	kg					*3,390	*3,390			*1,800	*1,800	5.56 m
4.5 m	kg			*4,300	*4,300	*3,670	*3,670	*3,380	2,800	*1,670	*1,670	6.50 m
3.0 m	kg			*6,560	*6,560	*4,430	4,150	*3,630	2,710	*1,670	*1,670	7.00 m
1.5 m	kg			*5,220	*5,220	*5,250	3,870	*3,950	2,600	*1,760	*1,760	7.13 m
G.L.	kg			*6,040	*6,040	*5,650	3,700	3,910	2,510	*1,980	*1,980	6.94 m
-1.5 m	kg	*5,330	*5,330	*8,040	6,670	*5,450	3,650	*3,880	2,490	*2,440	2,300	6.38 m
-3.0 m	kg	*9,110	*9,110	*6,420	*6,420	*4,440	3,720			*3,370	2,970	5.35 m

SK140SRI	LC	Arm: 2.8	4 m Bucke	t: without	Counterweig	jht: 3,150 kg	Shoe: 600	mm Dozei	r: blade up					
\sim	А	1.5	5 m	3.0) m	4.5	5 m	6.0) m	7.5	5 m	At max	. reach	
В		L	,		,	L	#	L	—	L	—	ł	#	Radius
7.5 m	kg					*2,360	*2,360					*2,050	*2,050	4.61 m
6.0 m	kg					*2,960	*2,960	*2,110	*2,110			*1,700	*1,700	6.12 m
4.5 m	kg					*3,280	*3,280	*3,090	2,440			*1,590	*1,590	6.99 m
3.0 m	kg			*5,680	*5,680	*4,060	3,650	*3,400	2,340			*1,590	*1,590	7.45 m
1.5 m	kg			*7,740	6,030	*4,970	3,350	3,500	2,210	*2,080	1,570	*1,670	1,540	7.58 m
G.L.	kg			*6,220	5,650	5,220	3,130	3,380	2,100			*1,850	1,560	7.40 m
-1.5 m	kg	*4,560	*4,560	*8,400	5,590	5,120	3,050	3,330	2,050			*2,210	1,710	6.88 m
-3.0 m	kg	*7,660	*7,660	*7,080	5,690	*4,820	3,080					*3,040	2,130	5.93 m
-4.5 m	kg			*4,330	*4,330							*2,760	*2,760	4.26 m

Lift capacities



A - Reach from swing centreline to arm top

B - Arm top height above/below ground

C - Lift point

Relief valve setting: 34.3 MPa

SK140SRL	C	Arm: 2.8	4 m Bucke	t: without	Counterweig	Jht: 3,150 kg	+ 580 kg	Shoe: 600 mr	n Dozer: bl	ade up				
	А	1.5	5 m	3.0) m	4.5	5 m	6.0) m	7.5	i m	At max	. reach	
В		L	—	L	—	ł	#	ł	#	ł	— —	ł	—	Radius
7.5 m	kg					*2,360	*2,360					*2,050	*2,050	4.61 m
6.0 m	kg					*2,960	*2,960	*2,110	*2,110			*1,700	*1,700	6.12 m
4.5 m	kg					*3,280	*3,280	*3,090	2,670			*1,590	*1,590	6.99 m
3.0 m	kg			*5,680	*5,680	*4,060	3,980	*3,400	2,560			*1,590	*1,590	7.45 m
1.5 m	kg			*7,740	6,610	*4,970	3,670	*3,780	2,430	*2,080	1,740	*1,670	*1,670	7.58 m
G.L.	kg			*6,220	*6,220	*5,540	3,460	3,680	2,330			*1,850	1,730	7.40 m
-1.5 m	kg	*4,560	*4,560	*8,400	6,170	*5,530	3,370	3,620	2,280			*2,210	1,910	6.88 m
-3.0 m	kg	*7,660	*7,660	*7,080	6,270	*4,820	3,400					*3,040	2,360	5.93 m
-4.5 m	kg			*4,330	*4,330							*2,760	*2,760	4.26 m

SK140SRI	LC	Arm: 2.8	4 m Bucke	t: without	Counterweig	ht: 3,150 kg	+ 1,000 kg	Shoe: 600 r	nm Dozer:	blade up				
\sim		1.5	5 m	3.0) m	4.5	m	6.0) m	7.5	ōm	At max	. reach	
В		ł	,	ł	.	ł	#	ł	,	ł	,	ŀ	—	Radius
7.5 m	kg					*2,360	*2,360					*2,050	*2,050	4.61 m
6.0 m	kg					*2,960	*2,960	*2,110	*2,110			*1,700	*1,700	6.12 m
4.5 m	kg					*3,280	*3,280	*3,090	2,830			*1,590	*1,590	6.99 m
3.0 m	kg			*5,680	*5,680	*4,060	*4,060	*3,400	2,730			*1,590	*1,590	7.45 m
1.5 m	kg			*7,740	7,020	*4,970	3,910	*3,780	2,600	*2,080	1,870	*1,670	*1,670	7.58 m
G.L.	kg			*6,220	*6,220	*5,540	3,690	3,890	2,490			*1,850	*1,850	7.40 m
-1.5 m	kg	*4,560	*4,560	*8,400	6,590	*5,530	3,610	3,840	2,440			*2,210	2,050	6.88 m
-3.0 m	kg	*7,660	*7,660	*7,080	6,690	*4,820	3,640					*3,040	2,530	5.93 m
-4.5 m	kg			*4,330	*4,330							*2,760	*2,760	4.26 m

SK140SRL	.C	Arm: 2.38 I	m Bucket: wi	thout Counte	erweight: 3,150	kg Shoe: 60	0 mm Dozer:	without				
\sim	Α	1.5	5 m	3.0	m	4.5	5 m	6.0) m	At max	. reach	
В		ł	,	L	#	L	#		#		#	Radius
7.5 m	kg									*2,270	*2,270	3.82 m
6.0 m	kg					*3,390	*3,390			*1,800	*1,800	5.56 m
4.5 m	kg			*4,300	*4,300	*3,670	3,650	*3,380	2,280	*1,670	*1,670	6.50 m
3.0 m	kg			*6,560	6,340	*4,430	3,410	3,520	2,190	*1,670	*1,670	7.00 m
1.5 m	kg			*5,220	*5,220	*5,250	3,130	3,390	2,080	*1,760	1,600	7.13 m
G.L.	kg			*6,040	5,330	5,060	2,950	3,290	1,990	*1,980	1,630	6.94 m
-1.5 m	kg	*5,330	*5,330	*8,040	5,350	5,010	2,900	3,270	1,970	*2,440	1,820	6.38 m
-3.0 m	kg	*9,110	*9,110	*6,420	5,490	*4,440	2,970			*3,370	2,370	5.35 m

SK140SRI	LC	Arm: 2.38 I	m Bucket: wi	thout Counte	erweight: 3,150	kg + 580 kg	Shoe: 600 mm	Dozer: with	out			
\sim		1.5	5 m	3.0) m	4.5	5 m	6.0) m	At max	. reach	
В		ł	,	ł	#	L	,	L	,		,	Radius
7.5 m	kg									*2,270	*2,270	3.82 m
6.0 m	kg					*3,390	*3,390			*1,800	*1,800	5.56 m
4.5 m	kg			*4,300	*4,300	*3,670	*3,670	*3,380	2,510	*1,670	*1,670	6.50 m
3.0 m	kg			*6,560	*6,560	*4,430	3,730	*3,630	2,420	*1,670	*1,670	7.00 m
1.5 m	kg			*5,220	*5,220	*5,250	3,450	3,680	2,300	*1,760	*1,760	7.13 m
G.L.	kg			*6,040	5,910	5,510	3,280	3,590	2,220	*1,980	1,820	6.94 m
-1.5 m	kg	*5,330	*5,330	*8,040	5,920	*5,450	3,230	3,560	2,190	*2,440	2,030	6.38 m
-3.0 m	kg	*9,110	*9,110	*6,420	6,060	*4,440	3,300			*3,370	2,630	5.35 m



SK140SRLC Arm: 2.38 m Bucket: without Counterweight: 3,150 kg + 1,000 kg Shoe: 600 mm Dozer: without 1.5 m 3.0 m 4.5 m 6.0 m At max. reach Radius **— -— —** ₫ ť *2,270 *2,270 7.5 m kg 3.82 m 6.0 m kg *3,390 *3,390 *1,800 *1,800 5.56 m *4,300 *3,670 *3,380 *1,670 *3,670 *1,670 *4,300 2,670 6.50 m 4.5 m kg *4,430 3,970 *1,670 *1,670 3.0 m kg *6,560 *6,560 *3,630 2,580 7.00 m 1.5 m kg *5,220 *5,220 *5,250 3,690 3,900 2,470 *1,760 *1,760 7.13 m G.L. *6,040 *5,650 *1,980 *6,040 3,510 3,800 2,380 1,950 6.94 m kg *5,450 -1.5 m *5,330 *5,330 *8,040 3,780 *2,440 6.38 m kg 6,340 3,460 2,360 2,180 -3.0 m kg *9,110 *9,110 *6,420 *6,420 *4,440 3,530 *3,370 2,820 5.35 m

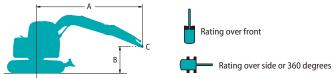
SK140SRLC-7

SK140SR	LC	Arm: 2.8	4 m Bucke	t: without	Counterweig	jht: 3,150 kg	Shoe: 600	mm Dozei	: without					
		1.5	5 m	3.0) m	4.5	m	6.0) m	7.5	m	At max	. reach	
В		ł	,	L	,	ł			,	ł	,	ł		Radius
7.5 m	kg					*2,360	*2,360					*2,050	*2,050	4.61 m
6.0 m	kg					*2,960	*2,960	*2,110	*2,110			*1,700	*1,700	6.12 m
4.5 m	kg					*3,280	*3,280	*3,090	2,310			*1,590	*1,590	6.99 m
3.0 m	kg			*5,680	*5,680	*4,060	3,470	*3,400	2,210			*1,590	1,530	7.45 m
1.5 m	kg			*7,740	5,710	*4,970	3,170	3,400	2,080	*2,080	1,470	*1,670	1,440	7.58 m
G.L.	kg			*6,220	5,320	5,070	2,950	3,280	1,970			*1,850	1,460	7.40 m
-1.5 m	kg	*4,560	*4,560	*8,400	5,270	4,960	2,860	3,230	1,920			*2,210	1,610	6.88 m
-3.0 m	kg	*7,660	*7,660	*7,080	5,370	*4,820	2,890					*3,040	2,000	5.93 m
-4.5 m	kg			*4,330	*4,330							*2,760	*2,760	4.26 m

SK140SRI	_C	Arm: 2.8	4 m Bucket	t: without	Counterweig	ıht: 3,150 kg	+ 580 kg	Shoe: 600 mr	n Dozer: w	ithout				
	А	1.5	5 m	3.0) m	4.5	5 m	6.0) m	7.5	m	At max	. reach	
В		ł	, —	L	#	ŀ	¢ -		¢ -	ł	#	ł	#	Radius
7.5 m	kg					*2,360	*2,360					*2,050	*2,050	4.61 m
6.0 m	kg					*2,960	*2,960	*2,110	*2,110			*1,700	*1,700	6.12 m
4.5 m	kg					*3,280	*3,280	*3,090	2,540			*1,590	*1,590	6.99 m
3.0 m	kg			*5,680	*5,680	*4,060	3,790	*3,400	2,440			*1,590	*1,590	7.45 m
1.5 m	kg			*7,740	6,280	*4,970	3,490	3,690	2,310	*2,080	1,640	*1,670	1,610	7.58 m
G.L.	kg			*6,220	5,900	5,510	3,270	3,570	2,200			*1,850	1,640	7.40 m
-1.5 m	kg	*4,560	*4,560	*8,400	5,840	5,410	3,190	3,520	2,150			*2,210	1,800	6.88 m
-3.0 m	kg	*7,660	*7,660	*7,080	5,940	*4,820	3,220					*3,040	2,230	5.93 m
-4.5 m	kg			*4,330	*4,330							*2,760	*2,760	4.26 m

SK140SRI	.c	Arm: 2.8	4 m Bucke	t: without	Counterweig	jht: 3,150 kg	+ 1,000 kg	Shoe: 600 n	nm Dozer:	without				
\sim	А	1.5	5 m	3.0) m	4.5	5 m	6.0) m	7.5	m	At max	. reach	
В		ł	 -	ŀ		ŀ	-	ł	—	ŀ		ł	#	Radius
7.5 m	kg					*2,360	*2,360					*2,050	*2,050	4.61 m
6.0 m	kg					*2,960	*2,960	*2,110	*2,110			*1,700	*1,700	6.12 m
4.5 m	kg					*3,280	*3,280	*3,090	2,700			*1,590	*1,590	6.99 m
3.0 m	kg			*5,680	*5,680	*4,060	4,030	*3,400	2,600			*1,590	*1,590	7.45 m
1.5 m	kg			*7,740	6,700	*4,970	3,730	*3,780	2,470	*2,080	1,770	*1,670	*1,670	7.58 m
G.L.	kg			*6,220	*6,220	*5,540	3,510	3,790	2,360			*1,850	1,760	7.40 m
—1.5 m	kg	*4,560	*4,560	*8,400	6,260	*5,530	3,420	3,730	2,310			*2,210	1,940	6.88 m
-3.0 m	kg	*7,660	*7,660	*7,080	6,360	*4,820	3,450					*3,040	2,400	5.93 m
-4.5 m	kg			*4,330	*4,330							*2,760	*2,760	4.26 m

Lift capacities



A - Reach from swing centreline to arm top

B - Arm top height above/below ground

C - Lift point

Relief valve setting: 34.3 MPa

SK140SRLC Tw	o-piece	Arm: 2.3	8 m Bucke	t: without	Counterweig	ht: 3,150 kg	+ 580 kg	Shoe: 600 mr	n Dozer: b	ade up				
\sim	А	1.	5 m	3.0) m	4.5	i m	6.0) m	7.5	i m	At max	. reach	
В		L	,	L	#	ł		ł	,	ł	.	ł	,	Radius
7.5 m	kg					*2,540	*2,540					*2,080	*2,080	4.65 m
6.0 m	kg					*3,850	*3,850	*2,360	*2,360			*1,790	*1,790	6.15 m
4.5 m	kg			*5,750	*5,750	*4,210	4,150	*3,090	2,610			*1,710	*1,710	7.01 m
3.0 m	kg	*13,300	*13,300	*7,680	6,800	*4,830	3,770	*3,190	2,450			*1,740	1,700	7.47 m
1.5 m	kg			*8,480	6,020	*5,310	3,390	*3,560	2,280	*2,490	1,630	*1,850	1,590	7.60 m
G.L.	kg	*11,660	*11,660	*3,800	*3,800	*5,270	3,170	3,530	2,150			*2,090	1,600	7.42 m
-1.5 m	kg			*6,170	5,740	*4,710	3,110	*3,460	2,100			*2,550	1,760	6.90 m
-3.0 m	kg			*4,430	*4,430	*3,540	3,160					*2,340	2,180	5.96 m

SK140SRLC Two	-piece	Arm: 2.3	8 m Bucke	t: without	Counterweig	nterweight: 3,150 kg + 1,000 kg Shoe: 600 mm Dozer: blade up								
\sim		1.	5 m	3.0	3.0 m		4.5 m		6.0 m		m	At max. reach		
В		ł	,	L	—	ł		ł	—	ł	#	ł	#	Radius
7.5 m	kg					*2,540	*2,540					*2,080	*2,080	4.65 m
6.0 m	kg					*3,850	*3,850	*2,360	*2,360			*1,790	*1,790	6.15 m
4.5 m	kg			*5,750	*5,750	*4,210	*4,210	*3,090	2,770			*1,710	*1,710	7.01 m
3.0 m	kg	*13,300	*13,300	*7,680	7,220	*4,830	4,010	*3,190	2,620			*1,740	*1,740	7.47 m
1.5 m	kg			*8,480	6,440	*5,310	3,620	*3,560	2,450	*2,490	1,760	*1,850	1,720	7.60 m
G.L.	kg	*11,660	*11,660	*3,800	*3,800	*5,270	3,410	3,750	2,320			*2,090	1,730	7.42 m
-1.5 m	kg			*6,170	6,160	*4,710	3,340	*3,460	2,270			*2,550	1,890	6.90 m
-3.0 m	kg			*4,430	*4,430	*3,540	3,400					*2,340	*2,340	5.96 m

SK140SRLC Tw	o-piece	Arm: 2.8	4 m Bucke	t: without	Counterweig	ght: 3,150 kg	+ 580 kg	5hoe: 600 mr	n Dozer: bl	ade up				
\sim	А	1.	5 m	3.0) m	4.5	5 m	6.0) m	7.5	m	At max	At max. reach	
В		L	,	L	#	L	—	ł	#	ł	#	ł	#	Radius
7.5 m	kg					*3,110	*3,110					*1,920	*1,920	5.35 m
6.0 m	kg					*3,490	*3,490	*2,910	2,730			*1,690	*1,690	6.68 m
4.5 m	kg					*3,910	*3,910	*2,670	2,650			*1,620	*1,620	7.48 m
3.0 m	kg			*7,060	*7,060	*4,570	3,860	*2,800	2,490	2,720	1,710	*1,640	1,550	7.91 m
1.5 m	kg	*19,240	*19,240	*8,280	6,160	*5,160	3,450	3,700	2,300	2,630	1,630	*1,730	1,450	8.03 m
G.L.	kg	*14,700	*14,700	*4,140	*4,140	*5,290	3,180	3,530	2,150	2,550	1,560	*1,930	1,450	7.86 m
-1.5 m	kg	*3,870	*3,870	*6,520	5,640	*4,900	3,070	3,440	2,070			*2,300	1,570	7.38 m
-3.0 m	kg			*5,230	*5,230	*3,940	3,090	*2,790	2,080			*2,310	1,880	6.51 m
-4.5 m	kg	*10,550	*10,550	*5,170	*5,170	*2,020	*2,020					*1,540	*1,540	5.05 m

SK140SRLC Tw	SK140SRLC Two-piece Arm: 2.84 m Bucke				Counterweig	ght: 3,150 kg	+ 1,000 kg	Shoe: 600 r	nm Dozer:	blade up				
	А	1.	5 m	3.0 m		4.5 m		6.0 m		7.5 m		At max. reach		
		L		ł	—	L	—	ł	—	ł		ł	—	Radius
7.5 m	kg					*3,110	*3,110					*1,920	*1,920	5.35 m
6.0 m	kg					*3,490	*3,490	*2,910	2,890			*1,690	*1,690	6.68 m
4.5 m	kg					*3,910	*3,910	*2,670	2,820			*1,620	*1,620	7.48 m
3.0 m	kg			*7,060	*7,060	*4,570	4,100	*2,800	2,650	2,880	1,840	*1,640	*1,640	7.91 m
1.5 m	kg	*19,240	*19,240	*8,280	6,580	*5,160	3,690	*3,780	2,460	2,790	1,760	*1,730	1,570	8.03 m
G.L.	kg	*14,700	*14,700	*4,140	*4,140	*5,290	3,410	3,740	2,310	2,710	1,680	*1,930	1,570	7.86 m
-1.5 m	kg	*3,870	*3,870	*6,520	6,060	*4,900	3,300	*3,580	2,230			*2,300	1,700	7.38 m
-3.0 m	kg			*5,230	*5,230	*3,940	3,320	*2,790	2,250			*2,310	2,030	6.51 m
-4.5 m	kg	*10,550	*10,550	*5,170	*5,170	*2,020	*2,020					*1,540	*1,540	5.05 m



SK140SRLC-7

SK140SRLC C	SK140SRLC Offset Arm: 2.20 m Bucket: wit			hout Counter	rweight: 3,150	kg + 580 kg 🛛 S	Shoe: 600 mm	Dozer: blade	up			
\sim	А	1.5 m		3.0 m		4.5 m		6.0 m		At max. reach		
В		L	,	L		L	,	L	,	L	,	Radius
6.0 m	kg					*2,710	*2,710			*2,620	*2,620	4.52 m
4.5 m	kg			*4,070	*4,070	*3,580	*3,580			*2,510	*2,510	5.65 m
3.0 m	kg			*6,030	*6,030	*4,220	3,870	*3,550	2,450	*2,640	2,310	6.21 m
1.5 m	kg			*8,090	6,210	*4,980	3,510	3,700	2,320	*2,980	2,110	6.37 m
G.L.	kg			*7,910	5,860	*5,390	3,280	3,580	2,210	3,450	2,140	6.15 m
-1.5 m	kg	*6,240	*6,240	*7,780	5,860	*5,200	3,210			4,020	2,450	5.51 m
-3.0 m	kg			*6,030	*6,030					*4,250	3,610	4.25 m

SK140SRLC Of	ffset	Arm: 2.20 r	n Bucket: wit	hout Counte	rweight: 3,150	ht: 3,150 kg + 1,000 kg Shoe: 600 mm Dozer: blade up							
\sim		1.5	m	3.0) m	4.5	5 m	6.0) m	At max. reach			
В		L	,		,			ł	,		,	Radius	
6.0 m	kg					*2,710	*2,710			*2,620	*2,620	4.52 m	
4.5 m	kg			*4,070	*4,070	*3,580	*3,580			*2,510	*2,510	5.65 m	
3.0 m	kg			*6,030	*6,030	*4,220	4,100	*3,550	2,620	*2,640	2,470	6.21 m	
1.5 m	kg			*8,090	6,630	*4,980	3,750	*3,810	2,480	*2,980	2,270	6.37 m	
G.L.	kg			*7,910	6,280	*5,390	3,520	3,800	2,380	3,660	2,300	6.15 m	
-1.5 m	kg	*6,240	*6,240	*7,780	6,280	*5,200	3,450			*4,070	2,640	5.51 m	
-3.0 m	kg			*6,030	*6,030					*4,250	3,860	4.25 m	

SK140SRLC O	SK140SRLC Offset		n Bucket: wit	hout Counte	rweight: 3,150 l	kg + 580 kg 🛛 S	Shoe: 600 mm	Dozer: blade	up			
\sim	А	1.5	m	3.0) m	4.5	5 m	6.0) m	At max	. reach	
В		L	 -	ł	#	L	#		,		,	Radius
6.0 m	kg					*3,180	*3,180			*2,370	*2,370	4.88 m
4.5 m	kg					*3,320	*3,320			*2,280	*2,280	5.94 m
3.0 m	kg			*5,490	*5,490	*3,980	3,920	*3,380	2,470	*2,390	2,160	6.48 m
1.5 m	kg			*7,710	6,340	*4,790	3,540	*3,700	2,320	*2,670	1,980	6.63 m
G.L.	kg			*8,070	5,850	*5,300	3,270	3,570	2,200	3,230	2,000	6.42 m
-1.5 m	kg	*5,660	*5,660	*7,980	5,790	*5,250	3,170			3,690	2,250	5.81 m
-3.0 m	kg	*9,000	*9,000	*6,500	5,960	*4,300	3,260			*4,120	3,130	4.64 m

SK140SRLC O	ffset	Arm: 2.50 r	n Bucket: wit	hout Counte	rweight: 3,150	kg + 1,000 kg	Shoe: 600 mm	Dozer: blad	e up			
	А	1.5	5 m	3.0) m	4.5	5 m	6.0) m	At max	. reach	
В		ł		ł	#	L	#	ł	#	ł		Radius
6.0 m	kg					*3,180	*3,180			*2,370	*2,370	4.88 m
4.5 m	kg					*3,320	*3,320			*2,280	*2,280	5.94 m
3.0 m	kg			*5,490	*5,490	*3,980	*3,980	*3,380	2,640	*2,390	2,310	6.48 m
1.5 m	kg			*7,710	6,760	*4,790	3,780	*3,700	2,490	*2,670	2,130	6.63 m
G.L.	kg			*8,070	6,270	*5,300	3,510	3,780	2,360	*3,240	2,150	6.42 m
-1.5 m	kg	*5,660	*5,660	*7,980	6,210	*5,250	3,410			*3,870	2,420	5.81 m
-3.0 m	kg	*9,000	*9,000	*6,500	6,380	*4,300	3,490			*4,120	3,350	4.64 m

Note:
1. Do not attempt to lift or hold any load that is greater than these lift capacities at their specified lift point radius and heights. Weight of all accessories must be deducted from the above lift capacities.
2. Lift capacities are based on machine standing on level, firm, and uniform ground. User must make allowance for job conditions such as soft or uneven ground, out of level conditions, side loads, sudden stopping of loads, hazardous conditions, experience of personnel, etc.

3. Bucket pin attachment point defined as lift point.

4. The above lift capacities are in compliance with ISO 10567. They do not exceed 87% of hydraulic lift capacity or 75% of tipping load. Lift capacities marked with an asterisk(*) are limited by hydraulic capacity rather than tipping load.Operator should be fully acquainted with the Operator's and Maintenance Instructions before operating this machine. Rules for safe operation of equipment should be adhered to at all times.Lift capacities apply to only machine as originally manufactured and normally equipped by KOBELCO CONSTRUCTION MACHINERY CO., LTD.

STANDARD EQUIPMENT

ENGINE

- ISUZU MOTORS LIMITED 4JJ1XDDV A01 diesel engine with turbocharger and intercooler, EU Stage V compliant
- Auto Idle Stop
- Automatic engine deceleration
- Batteries (2 x 12 V 88 Ah)
- Starting motor (24 V 4 kW), 50 amp alternator
- Engine oil pan drain cock
- Double element air cleaner
- Refuelling pump

CONTROL

- Working mode selector (H-mode, S-mode and ECO-mode)
- N&B piping (proportional hand controlled) (Not applicable for offset boom)
- Extra piping (proportional hand controlled)
- Boom, arm safety valves and overload alarm

SWING SYSTEM & TRAVEL SYSTEM

- Swing rebound prevention system
- Straight propel system
- Two-speed travel with automatic shift down
- Sealed & lubricated track links
- 600 mm HD shoes
- Grease-type track adjusters
- Automatic swing brake
- Lower Frame Guard

MIRRORS, LIGHTS & CAMERAS

- Rear view mirror, rear view camera, left side view camera and right side view camera
- Eagle eye view
- Three front working lights (LED)

OPTIONAL EQUIPMENT

- Long arm
- Wide range of shoes
- Front-guard protective structure (may interfere with bucket action)
- Additional counterweight (+ 580 kg/+ 1,000 kg)
- Cab top work LED lights (two lights)
- Mechanical suspension seat (Applicable for N&B piping)
- Rain visor (may interfere with bucket action)
- Note: Standard and optional equipment may vary. Consult your KOBELCO dealer for specifics. Bluetooth^{*} is a registered trademark of the Bluetooth SIG Inc.

CAB & CONTROL

- Two control levers, pilot-operated
- Horn, electric
- Integrated left-right slide-type control box
- LED door light (interior)
- Coat hook
- Large cup holder
- Detachable two-piece floor mat
- GRAMMER air suspension seat with heater
- Retractable seatbelt
- Headrest
- Handrails
- Intermittent parallel wiper with double-spray washer
- Skylight
- Openable top guard (ISO 10262: 1998)
- Tinted safety glass
- Pull-type front window and removable lower front window
- Easy-to-read 10-inch LCD SCREEN multi-display monitor
- Automatic air conditioner
- Emergency escape hammer
- Radio (AUX & Bluetooth[°])
- 12 V converter
- Hands-free telephone
- USB port

- Low & High flow piping(proportional hand controlled) (Applicable for offset boom)
- Offset boom
- Quick hitch piping
- Dozer blade (Standard for offset boom)
- Roll sun shade
- Travel alarm







Note: This catalogue may contain attachments and optional equipment that are not available in your area. And it may contain photographs of machines with specifications that differ from those of machines sold in your areas. Please consult your nearest KOBELCO distributor for those items you require. Due to our policy of continuous product improvements all designs and specifications are subject to change without advance notice. Copyright by **KOBELCO CONSTRUCTION MACHINERY CO., LTD.** No part of this catalogue may be reproduced in any manner without notice.

KOBELCO CONSTRUCTION MACHINERY EUROPE B.V.

Veluwezoom 15 1327 AE Almere The Netherlands www.kobelco-europe.com

Enquiries To:			

January 2020 | POD0339